SIEMENS

Data sheet

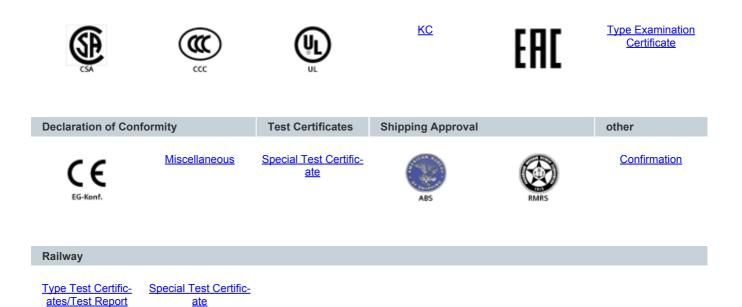
3RH1921-1HA22



Auxiliary switch block, 22, 2 NO + 2 NC, EN 50012, 4-pole, screw terminal, for motor contactors, Size S0 .. S3 ! Phased-out product! Successor is SIRIUS 3RH2

General technical data		
product brand name	SIRIUS	
suitability for use	Contactor relay and power contactor	
protection class IP on the front	IP20	
ambient temperature		
 during storage 	-55 +80 °C	
during operation	-25 +60 °C	
mechanical service life (switching cycles) typical	10 000 000	
electrical endurance (switching cycles) at AC-15 at 230 V typical	200 000	
contact reliability of auxiliary contacts	1 faulty switching per 100 million (17 V, 1 mA)	
insulation voltage with degree of pollution 3 at AC rated value	690 V	
surge voltage resistance rated value	6 kV	
Auxiliary circuit		
number of NC contacts for auxiliary contacts		
instantaneous contact	2	
number of NO contacts for auxiliary contacts		
instantaneous contact	2	
operational current of auxiliary contacts at AC-12		
• at 24 V	10 A	
• at 230 V	10 A	
• maximum	10 A	
operational current		
 of auxiliary contacts 		
— at AC-14		
— at 125 V	6 A	
— at 250 V	6 A	
— at AC-15		
— at 24 V	6 A	
— at 230 V	6 A	
— at 400 V	3 A	
at AC-15 at 690 V rated value	1 A	
operational current		
 of auxiliary contacts at DC-12 		
— at 24 V	10 A	
— at 110 V	3 A	
— at 220 V	1 A	

• with 2 ourrent notion in parion at DC 12		
• with 2 current paths in series at DC-12	10.4	
— at 24 V rated value	10 A	
— at 60 V rated value	10 A	
— at 110 V rated value	4 A	
— at 220 V rated value	2 A	
— at 440 V rated value	1.3 A	
— at 600 V rated value	0.65 A	
• with 3 current paths in series at DC-12	10.1	
— at 24 V rated value	10 A	
— at 60 V rated value	10 A	
— at 110 V rated value	10 A	
— at 220 V rated value	3.6 A	
— at 440 V rated value	2.5 A	
— at 600 V rated value	1.8 A	
operational current		
of auxiliary contacts at DC-13		
— at 24 V	6 A	
— at 60 V	2 A	
— at 110 V	1 A	
— at 220 V	0.3 A	
• with 2 current paths in series at DC-13		
— at 24 V rated value	10 A	
— at 60 V rated value	3.5 A	
— at 110 V rated value	1.3 A	
— at 220 V rated value	0.9 A	
— at 440 V rated value	0.2 A	
— at 600 V rated value	0.1 A	
 with 3 current paths in series at DC-13 		
— at 24 V rated value	10 A	
— at 60 V rated value	4.7 A	
— at 110 V rated value	3 A	
— at 220 V rated value	1.2 A	
— at 440 V rated value	0.5 A	
— at 600 V rated value	0.26 A	
Installation/ mounting/ dimensions		
fastening method	snap-on mounting	
width	44 mm	
height	38 mm	
depth	51 mm	
Connections/ Terminals		
type of electrical connection for auxiliary and control circuit	screw-type terminals	
type of connectable conductor cross-sections		
 for auxiliary contacts 		
— finely stranded		
 — with core end processing 	2x (0.5 1.5 mm²), 2x (0.75 2.5 mm²)	
 at AWG cables for auxiliary contacts 	2x (20 16), 2x (18 14)	
Safety related data		
product function mirror contact acc. to IEC 60947-4-1	Yes	
note	with 3RT1	
product function positively driven operation acc. to IEC 60947-5-1	No	
Certificates/ approvals		
General Product Approval		Functional Safety/Safety of Machinery



Further information

Information- and Downloadcenter (Catalogs, Brochures,...)

https://www.siemens.com/ic10

Industry Mall (Online ordering system)

https://mall.industry.siemens.com/mall/en/en/Catalog/product?mlfb=3RH1921-1HA22

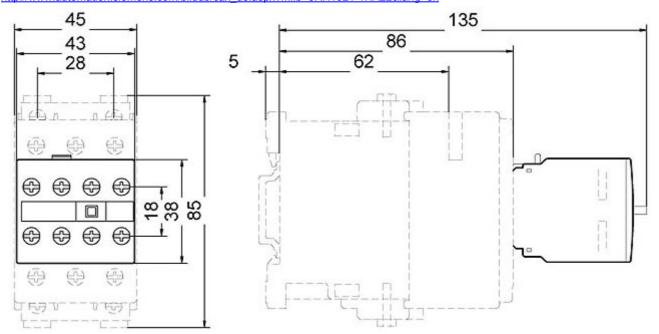
Cax online generator

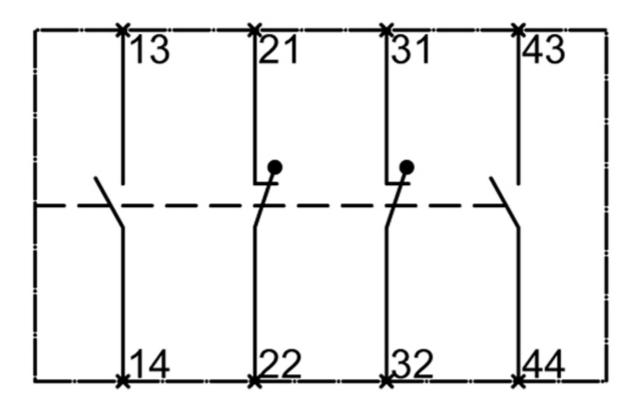
http://support.automation.siemens.com/WW/CAXorder/default.aspx?lang=en&mlfb=3RH1921-1HA22

Service&Support (Manuals, Certificates, Characteristics, FAQs,...)

https://support.industry.siemens.com/cs/ww/en/ps/3RH1921-1HA22

Image database (product images, 2D dimension drawings, 3D models, device circuit diagrams, EPLAN macros, ...) http://www.automation.siemens.com/bilddb/cax_de.aspx?mlfb=3RH1921-1HA22&lang=en





last modified:

1/18/2021 🖸